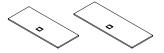


VOX® MULTI-PURPOSE ROOM TABLES

| VOX MULTI-PURPOSE ROOM TABLES | 160-173 |
|---|---------|
| Table of Contents | 161 |
| How to Order Vox Multi-Purpose Room Tables | 162 |
| Wood Veneer/Finishes | 163 |
| Wood-Grain Plastic Laminate Surfaces | 164 |
| Colored Plastic Laminate Surface | 165 |
| Aluminum/Paint Finishes | 166 |
| Edge Details | 167-168 |
| Base, Seating & Forum Placement Information | 169 |
| Specification Checklist | 170 |
| Rectangle shape with Duo base | 171 |
| Rectangle shape with Anodized Aluminum T-Base | 172 |
| Rectangle shape with Mirror-Polished T-Base | 173 |

Vox Multi Purpose Room Tables have been specifically designed to address the need for reconfiguring in demanding spaces where seating capacity is to be maximized.

SELECT TOP SIZE AND TOP STYLE



SELECT BASE SIZE AND FINISH







SELECT MODEL NUMBER

| L" | x | D" | Suggested Seating Capacity* | Top Finish | Model Number |
|-----|---|-----|-----------------------------------|----------------------|-----------------|
| 72" | | 30" | 2 | P-lam with self edge | 53401/5LE |
| | | | | P-lam with wood edge | 53401/5WE |
| | | | | Wood with self edge | 53401/2SE |

Use the index to select a table base option that is appropriate. Top sizes range from as small as 60" x 30" to as large as 96" x 36". Wood veneer or laminate options are also selected here. Page 180 describes seating capacity to help in determining the appropriate top size.

Because of the small scale of the Multi-Purpose Tables, the Duo & T-Base allow repositioning easily.

Three different edge top combinations can be specified on any table. A small profile drawing is located at the top of the page along with a two letter code. Select the model number with the code of the top desired.

Standard veneer lay-up is flat-cut book-matched. Alternate veneer grain options, veneer species and stain options are found on page 174.

SELECT VENEER AND FINISH

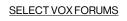
SELECT LAMINATE

400E0T\/ DANEL 0





MODESTY PANELS







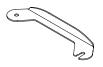
SELECT ACCESSORIES







GANGING AND CONNECTING





A number of standard wood grain laminate options are available on page 175. Customer-specified laminate options can also be specified with either Laminate edge "LE" or Wood edge "WE". A number of colored laminates are available with laminate or wood edge on page 176-177.

Modesty panel options are available for all Multi-Purpose Room tables. These options include a 6" high wood veneer or laminate panel fixed into position with a $^3/^4$ " gap under the top edge to allow for gabling requirements. The other option is an aluminum panel that hinges open for ease of access under the table. Simply select the model number that applies to the modesty panel option you want.

Vox Forums provide a variety of options for simple to complex connectivity needs. Pages 195-222 describe these products and their features. When selecting Forums for Multi-Purpose Room tables be sure to include a modesty panel option on the table to conceal wiring.

Enhance the performance of your Vox Multi-Purpose Room table with a number of accessories that can be specified. All products that relate to wire management can be found on pages 248-252.

Included in the pricing of each Vox Multi-Purpose Room table is a pair of swivel catches (detailed on page 254) that allow tables to be easily connected and disconnected. Swivel catches can be moved to a number of other positions on the underside of the table to allow for alternative configurations.

VENEERS

All wood surfaces are protected with a durable polyurethane clear laquer with UV inhibitor. This finish is known for its exceptional durability, as well as abrasion, chemical, impact and scratch resistance. Standard sheen level is 45 degrees. Optional 10 and 35 degree sheen levels are available on request at no additional cost.


| Wood Species | Order Code | Veneer/Stain | Upcharge |
|---------------------------|------------|---|------------------------------------|
| Maple | F-01 | Natural Maple | No upcharge applies. |
| | F-02 | Natural Curly Maple - Rotary Cut | Add 15%. |
| | F-03 | Natural Bird's Eye Maple - Rotary Cut | Call Customer Service for pricing. |
| | F-04 | Maple Stained Pear | No upcharge applies. |
| Cherry | F-05 | Natural Cherry | No upcharge applies. |
| Charry | F-06 | Standard Cherry | No upcharge applies. |
| | F-07 | Cherry Stained Amber | No upcharge applies. |
| | F-08 | Cherry Stained Amber | No upcharge applies. |
| | F-09 | Cherry Stained Auburn Cherry Stained Burgundy | No upcharge applies. |
| Mahagany | F-10 | Light Mahogany | No upcharge applies. |
| Mahogany | F-10 | Medium Mahogany | No upcharge applies. |
| - | | <u> </u> | |
| | F-12 | Dark Mahogany | No upcharge applies. |
| | F-13 | Red Mahogany | No upcharge applies. |
| Anagre | F-14 | Natural Figured Anagre - Qtr. Cut Book-Match | Add 15%. |
| | F-15 | Figured Anagre Stained Amber - Qtr. Cut Book-Match | Add 15%. |
| Sycamore | F-16 | Natural Figured Sycamore - Qtr. Cut Book-Match | Add 15%. |
| Walnut | F-17 | Burnt Walnut | No upcharge applies. |
| | F-19 | Natural Walnut | No upcharge applies. |
| | F-24 | Carbon Grey Walnut | No upcharge applies. |
| White Oak | F-18 | Natural White Oak - Flat Cut Book-Match (10° sheen) | No upcharge applies. |
| | 0 | Natural White Oak - Rift Cut Slip-Match (10° sheen) | Add 5% |
| Sapele – Ribbon Stripe | F-20 | Natural Ribbon Strip Sepele - Qtr. Cut Slip-Match | No upcharge applies. |
| Macha (Charm carbatituta) | F-21 | Natural Moabe - Quarter - Qtr. Cut Book-Match | No unabargo applica |
| Moabe (Cherry substitute) | Γ-21 | rvaturar moade - Quarter - Qtr. Gut book-match | No upcharge applies. |
| Cape Coast Walnut | F-22 | Dark Cape Coast Walnut - Qtr. Cut Slip-Match | No upcharge applies. |
| | F-23 | Natural Cape Coast Walnut - Qtr. Cut Slip-Match | No upcharge applies. |
| Ash | F-25 | Slate Grey Ash - Qtr. Cut Slip-Match | No upcharge applies. |

VENEER GRAIN OPTIONS


Nienkamper products utilize the best quality veneers available, and, combined with Nienkämper's patented veneering systems, create work environments of incredible quality and beauty.

All veneer furniture comes standard with flat cut book-match veneer; flat cut slip-match veneer can also be specified. Quarter cut slip-match and quarter cut book-match veneers are available at a 5% upcharge. Figured Anagre and Figured Sycamore veneers are Quarter cut book-matched. Bird's Eye Maple and Curly Maple are rotary cut.


Facet Edge, Taper edge and Flowform edge tops with veneer are manufactured with a solid wood edge. All edges are then veneer wrapped to create a seamless profile top.




Standard V Flat Cut Book-Match



Flat Cut Slip-Match V



Quarter Cut Slip-Match V3 Add 5%



Quarter Cut Book-Match V4 Add 5%

Wood grain plastic laminate surfaces are available on table tops with Facet and Taper edges.

These tops are manufactured with a solid wood edge that is applied prior to the laminate top surface. This method conceals the thickness of the wood edge, while providing the durability required. Wood edges are selected that most closely resemble both the species and the color of the laminate chosen

Nienkämper has pre-selected a number of standard wood grain plastic laminates that represent a cross section of both color and species. Simply include the order code with the model number to make these selections. Alternatively wood grain plastic laminates selected outside of Nienkämper's standard selection can be made by specifying the manufacturer as well as the description and model number of the laminate at the time of order. Note: for Facet edge tops the laminate must be a post-forming grade.

| Wood Grain Plastic Laminate Surfaces | Order Code | Manufacturer# | Finish |
|--------------------------------------|------------|--------------------|---------------------|
| | | | |
| Champagne Sagawood | WL1 | Nevamar WM8349T | Textured |
| Hardrock Maple | WL2 | Pionite WM791-SD | Textured/Suede |
| Amber Curly Maple | WL3 | Pionite WM221-SD | Textured/Suede |
| Anagre | WL4 | Pionite WX041-SD | Textured/Suede |
| Monticello Maple | WL5 | Wilsonart 7925-38 | Fine Velvet Texture |
| Millwork Cherry | WL7 | Pionite WC431PV | PV-Polished Velvet |
| Figured Anagre | WL8 | Formica7284-58 | Matte |
| Huntington Maple | WL9 | Wilsonart 7929-38 | Fine Velvet Texture |
| Wild Cherry | WL10 | Formica 5904.43 | Artisan |
| Amber Cherry | WL11 | Wilsonart 7919.38 | Fine Velvet Texture |
| Figured Mahogany | WL12 | Wilsonart 7040A-60 | Matte |
| Fusion Maple | WL13 | Wilsonart 7909-78 | Fine Grain |
| New Age Oak | WL14 | Wilsonart 7938-78 | Fine Grain |
| Natural Pear | WL15 | Wilsonart 7061-78 | Fine Grain |
| Tuscan Walnut | WL16 | Wilsonart 7921-78 | Fine Grain |
| Nepal Teak | WL17 | Wilsonart 7209-78 | Fine Grain |
| Wild Cherry | WL18 | Wilsonart 7054-78 | Fine Grani |
| River Cherry | WL19 | Wilsonart 7937-78 | Fine Grain |
| Montana Walnut | WL20 | Wilsonart 7110-78 | Fine Grain |
| Sanara | WL21 | Wilsonart 7932-78 | Fine Grain |
| Windsor Mahogany | WL22 | Wilsonart 7039-78 | Fine Grain |
| Williamsburg Cherry | WL23 | Wilsonart 7936-78 | Fine Grain |
| Florence Walnut | WL25 | Wilsonart 7993-78 | Fine Grain |
| Skyline Walnut | WL26 | Wilsonart 7964K-12 | Soft Grain |
| Sterling Ash | WL27 | Wilsonart 7995-78 | Fine Grain |

To specify the wood grain laminate required simply add the Order Code WL_ to the model number of the product.

Wood grain laminate samples are available from your local sales representative or by calling Nienkämper's customer service department at 1-800-668-9318.

COLORED PLASTIC LAMINATE

Both Taper and Facet edge profiles are available with a colored laminate top.

Laminate edging on Taper tops. Edging will match the top surface and is applied <u>prior to the surface laminate</u>. By applying the laminate in this way the seam is positioned horizontally, is much less conspicuous as well as more durable.

Wood edging on Facet and Taper Edge tops is applied prior to the laminate. By applying the wood edge in this way the thickness of the wood edge is concealed, while providing the durability required. Wood species and finishes for edging, can be selected from page 10.

For laminates specified outside of Nienkämper's standard selection, specify the manufacturer as well as the description and model number of the laminate selected at time of order. For Facet edge tops, the laminate must be a post-forming grade.

Colored Plastic Laminate samples are available from your local sales representative, or by calling Nienkamper Customer Service Department at 1800 668 9318

| Coloured Plastic Laminate Surface | Order Code | Manufacturer# | Finish |
|--|------------|-------------------|----------|
| Grey (Nienkamper - Light Grey/Putty) | CL-01 | Wilsonart 1500-60 | Matte |
| Plantinum Grey (Nienkamper - Medium Grey/Clay) | CL-02 | Nevamar S6023T | Textured |
| Slate Grey (Nienkamper - Dark Grey) | CL-03 | Wilson D91-60 | Matte |
| Black | CL-04 | Wilsonart 1595-60 | Matte |
| Angel White | CL-05 | Pionite SW-826N | Suede |
| Frosty White | CL-06 | Wilsonart 1573-60 | Matte |
| | | | |





Add the order code behind the edge profile when specifying.

COLORED "FINGERPRINT RESISTANCE" PLASTIC LAMINATE

Fingerprint Resistance Plastic Laminate is an innovative material created for interior design applications and is suitable for both vertical and horizontal interior applications on our nienkamper furniture.

The external surface of Fingerprint Resistance Plastic Laminate involves the use of nanotechnology made possible by next generation acrylic resins.

The unique composition offers extraordinary features coupled with a unique user experience. These include an ultra matt surface (eliminating glare), an ultra soft feel, an anti-fingerprint surface, thermal healing of micro-scratches, increased durability as well as anti-bacterial and mold-resistant properties.

Edgeband with matching color to the Fingerprint Resistance Plastic Laminate is only available on tops with a taper edge. For a 1" or 1-1/4" thick top with self edge, either the same Fingerprint Resistance Plastic Laminate can be specified, or a clear/silver translucent edge.

There is a 10% upcharge on our standard plastic laminate table pricing for Fingerprint Resistance Plastic Laminate.

| Colored "Fingerprint Resistance" Plastic Laminate Surface | Order Code | Finish |
|---|------------|--------|
| Black | RL-01 | Matte |
| Gray | RL-02 | Matte |
| Pure White | RL-03 | Matte |
| Sand | RL-04 | Matte |
| Bronze | RL-05 | Matte |

| Edgeband to Match with Colored "Fingerprint Resistance" Plastic Laminate | Order Code |
|--|------------|
| Black | RE-01 |
| Gray | RE-02 |
| Pure White | RE-03 |
| Sand | RE-04 |
| Bronze | RE-05 |
| | |

ALUMINUM FINISHES

| Anodized Aluminum Finishes | Order Code |
|----------------------------|------------|
| Silver | AL-01 |
| Champagne | AL-02 |
| Light Bronze | AL-03 |
| Bronze | AL-04 |
| Black | AL-05 |

Simply specify the finish of choice when placing your order. Note upcharges may apply for non-standard finishes.

PAINT FINISHES

Some Vox components are painted.

Paint finishes are generally used when anodizing is not an option, (i.e. castings). While color matching is close it is impossible to match exactly the qualities of anodizing with paint finishes.


| Standard Paint | Order Code |
|----------------|------------|
| Silver | SP-01 |
| Champagne | SP-02 |
| Light Bronze | SP-03 |
| Angel White | SP-04 |
| Frosty White | SP-05 |
| Black | SP-05 |

| Metallic Paint | Order Code | |
|-----------------------|------------|--|
| Silver Metallic | MP-01 | |
| Champagne Metallic | MP-02 | |
| Light Bronze Metallic | MP-03 | |

Anodized aluminum and paint finish samples are available from your local sales representative or by calling Nienkämper Customer Service department at 1.800.668.9318.

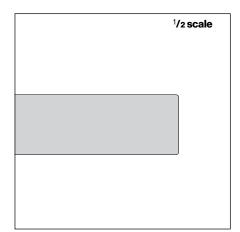
EDGE DETAILS - VOX® MULTI-PURPOSE ROOM TABLES - LAMINATE TOPS

Laminate edging "LE" Laminate edging is applied prior to the surface laminate. By applying the laminate in this way the seam is positioned horizontally, which is much less conspicuous as well as more durable. Corners on laminate edged tops are 90 degrees with the edge slightly eased.



wood edge is lapping or the table. The edge is slightly radiused and mitred at the corners. Corners on these tops are slightly rounded to match the top edge. Wood species and finishes for edging can be selected from page 174.





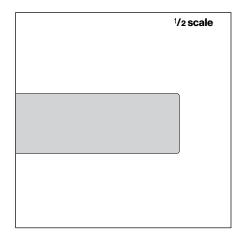
EDGE DETAILS - VOX® MULTI-PURPOSE ROOM TABLES - WOOD TOPS

Wood tops - the model number selects MULTI-PURPOSE ROOM tables with wood tops after the size has been selected.

Self Edge "SE"

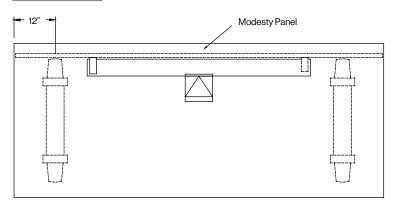
Tops are 11/4" thick and include a 3/16" thick solid wood edge that matches the veneer of the top. Solid edges are mitre-joined at the corners. Figured Anagre and Figured Sycamore tops are made with solid Maple edging with the figured veneer covering the top of the wood edge.



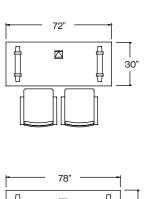


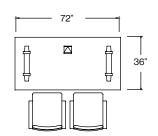
BASE, SEATING & FORUM INFORMATION - VOX® MULTI-PURPOSE ROOM TABLES

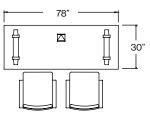
BASE-DIMENSIONS

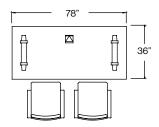


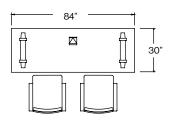
SEATING CONFIGURATION

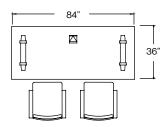


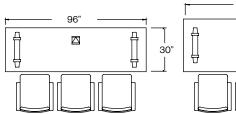


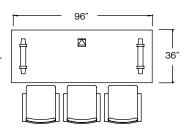












dimensions based on Senator Boardroom chair



SPECIFICATION CHECKLIST

Vox® Multi-purpose room tables

Use this Specification Checklist to help build your Vox Multi-Purpose Room Table. Fill in each blank space, and mark off each option that applies to your needs. To assist you in building your order contact your local sales representative or call Nienkämper Customer Service at **800.668.9318**. Refer to pages 2-3 for the sales representatives in your area or visit our website at www.nienkamper.com.

| SELECT TOP SHAPE, I | BASE AND TOP SIZE (spec | sify model number) | Model Number: | | |
|--|---|--------------------------------|--|---------------------------|--|
| SELECT TOP EDGE PF LE-Laminate | ROFILE | ☐ SE-Self Edge | | | |
| SELECT WOOD FINISH Refer to page 174 for ava | | Wood Species/Code | Veneer Grain/Code | Finish | Edge Code |
| SELECT PLASTIC LAN Refer to pages 175-176 for | MINATE FINISH OPTION (sor available options. | specify laminate code) | Laminate Color/Code | | |
| Note: for laminate tops with so same laminate finish. Custom must be post-forming grade. | - · · | | | | |
| SELECT BASE FINISH Refer to page 177 for avail | ilable options. | | | | |
| Anodized aluminum finish AL-01 Clear (Silver) | n for Duo base ends: AL-02 Champagne | □ AL-03 Light Bronze | □ AL-04 Bronze | □ AL-05 Dark Bron: | ze 🔲 AL-06 Black |
| • | elect for your T-Base base t ed base finish. Model # 534 | | · | | x 30" Vox Multi-Purpose Room red finish is selected, choose fron |
| □ AL-01 Clear (Silver) | □AL-02 Champagne | □ AL-03 Light Bronze | □ AL-04 Bronze | □ AL-05 Dark Bron | ze 🔲 AL-06 Black |
| SELECT TYPE OF VOX Refer to pages 195-222 f S Series / M Series / N Serie | • | Model Nur | mber Q | uantity Foru | um Finish (choose from the anodized alum num finishes listed abow |
| SELECT WIRE MANAG Refer to pages 248-252 | GEMENT OPTIONS Model Numb | • | | | |
| ☐ Wire Management "U" clips (pkg. of 10 pc | 55020 cs.) | | ☐ Wire Management Strips (set of 4) | 55021 | |
| ☐ Wire Management Wheels (set of 2) | 55022 | | ☐ High Performance Surge Protector | 55023 | |
| □ Power Bridge-48" | 55028 | 3-48 [| ☐ Power Bridge-96" | 55028-96 | |
| ☐ Cable Storage | 55033 | 3 | ☐ Storage Compartment | 55090-91 | |
| Vox Grommets, Microp See pages 245-247 to se | hone Jacks, Security Loo | ps | | Model Number | Quantity |
| Submit details for placem | | | | | |
| | required for flush-mount bound | ary microphones (Model # 23 | 410) | | |
| detailed specifications and/o | r a sample of the microphone are | e required to determine the ex | act | | |
| out out dimonoiono | | | | | |







P-Lam Top with P-Lam Edge "LE"

P-Lam Top with Wood Edge "WE"

Wood Top with Self Edge "SE"

Anodized Base Ends



With Partial Wood Modesty Panel

With Partial Aluminum Modesty Panel

| *Based | on a chair | width of 25". | | No Modesty Parier | | Modesty Panel | | Modesty Panel | um |
|--------|------------|------------------------|-----------------|-------------------|---------------|-----------------|---------------|-----------------|---------------|
| _" x | D" | Sugg Seat Capacity* | Top Finish | Model Number | List Price | Model Number | List Price | Model Number | List Price |
| 30 | 30 | 2 | P-Lam/Self Edge | 53301/5LE | 3,535 | 53311/5LE | 3,855 | 53321/5LE | 3,975 |
| | | | P-Lam/Wood Edge | 53301/5WE | 3,805 | 53311/5WE | 4,130 | 53321/5WE | 4,230 |
| | | | Wood/Self Edge | 53301/2SE | 4,035 | 53311/2SE | 4,435 | 53321/2SE | 4,540 |
| 60 | 36 | 2 | P-Lam/Self Edge | 53302/5LE | 3,885 | 53312/5LE | 4,220 | 53322/5LE | 4,320 |
| | | | P-Lam/Wood Edge | 53302/5WE | 4,170 | 53312/5WE | 4,500 | 53322/5WE | 4,615 |
| | | | Wood/Self Edge | 53302/2SE | 4,580 | 53312/2SE | 4,895 | 53322/2SE | 5,010 |
| '2 | 30 | 2 | P-Lam/Self Edge | 53303/5LE | 3,745 | 53313/5LE | 4,065 | 53323/5LE | 4,180 |
| | | | P-Lam/Wood Edge | 53303/5WE | 4,035 | 53313/5WE | 4,350 | 53323/5WE | 4,460 |
| | | | Wood/Self Edge | 53303/2SE | 4,370 | 53313/2SE | 4,705 | 53323/2SE | 4,820 |
| 2 | 36 | 2 | P-Lam/Self Edge | 53304/5LE | 4,165 | 53314/5LE | 4,495 | 53324/5LE | 4,605 |
| | | | P-Lam/Wood Edge | 53304/5WE | 4,470 | 53314/5WE | 4,800 | 53324/5WE | 4,900 |
| | | | Wood/Self Edge | 53304/2SE | 4,915 | 53314/2SE | 5,250 | 53324/2SE | 5,365 |
| 8 | 30 | 2 | P-Lam/Self Edge | 53305/5LE | 3,960 | 53315/5LE | 4,260 | 53325/5LE | 4,370 |
| | | | P-Lam/Wood Edge | 53305/5WE | 4,230 | 53315/5WE | 4,550 | 53325/5WE | 4,670 |
| | | | Wood/Self Edge | 53305/2SE | 4,620 | 53315/2SE | 4,960 | 53325/2SE | 5,055 |
| 8 | 36 | 2 | P-Lam/Self Edge | 53306/5LE | 4,695 | 53316/5LE | 5,015 | 53326/5LE | 5,150 |
| | | | P-Lam/Wood Edge | 53306/5WE | 5,050 | 53316/5WE | 5,375 | 53326/5WE | 5,510 |
| | | | Wood/Self Edge | 53306/2SE | 5,625 | 53316/2SE | 5,935 | 53326/2SE | 6,080 |
| 16 | 30 | 3 | P-Lam/Self Edge | 53307/5LE | 4,350 | 53317/5LE | 4,680 | 53327/5LE | 4,830 |
| | | | P-Lam/Wood Edge | 53307/5WE | 4,680 | 53317/5WE | 5,005 | 53327/5WE | 5,150 |
| | | | Wood/Self Edge | 53307/2SE | 5,120 | 53317/2SE | 5,440 | 53327/2SE | 5,595 |
| 6 | 36 | 3 | P-Lam/Self Edge | 53308/5LE | 4,820 | 53318/5LE | 5,140 | 53328/5LE | 5,290 |
| | | | P-Lam/Wood Edge | 53308/5WE | 5,180 | 53318/5WE | 5,510 | 53328/5WE | 5,655 |
| | | | Wood/Self Edge | 53308/2SE | 5,740 | 53318/2SE | 6,075 | 53328/2SE | 6,230 |

No Modesty Panel

Note: Modesty Panels should be included if Vox Forums are being specified.



Duo Base without modesty panel.

PANEL



Duo Base with fixed wood modesty panel.



Duo Base with hinged aluminum modesty panel shown closed.

VOX® MULTI-PURPOSE ROOM TABLES

RECTANGLE SHAPE



With Partial Aluminum



P-Lam Top with P-Lam Edge "LE" P-Lam Top with Wood Edge "WE"

Wood Top with Self Edge "SE" Anodized Aluminum

With Partial Wood

No Modesty Panel * Based on a chair width of 25".

| *Based on a chair width of 25". | | | | No Modesty Panel | | Modesty Panel | | Modesty Panel | |
|---------------------------------|----|------------------------|-----------------|------------------|---------------|-----------------|---------------|-----------------|---------------|
| ." x | D" | Sugg Seat Capacity* | Top Finish | Model Number | List Price | Model Number | List Price | Model Number | List Price |
| 60 | 30 | 2 | P-Lam/Self Edge | 53331/5LE | 3,045 | 53341/5LE | 3,370 | 53351/5LE | 3,475 |
| | | | P-Lam/Wood Edge | 53331/5WE | 3,310 | 53341/5WE | 3,630 | 53351/5WE | 3,740 |
| | | | Wood/Self Edge | 53331/2SE | 3,545 | 53341/2SE | 3,935 | 53351/2SE | 4,055 |
| 60 | 36 | 2 | P-Lam/Self Edge | 53332/5LE | 3,395 | 53342/5LE | 3,730 | 53352/5LE | 3,830 |
| | | | P-Lam/Wood Edge | 53332/5WE | 3,675 | 53342/5WE | 4,005 | 53352/5WE | 4,130 |
| | | | Wood/Self Edge | 53332/2SE | 4,085 | 53342/2SE | 4,410 | 53352/2SE | 4,510 |
| 2 | 30 | 2 | P-Lam/Self Edge | 53333/5LE | 3,260 | 53343/5LE | 3,580 | 53353/5LE | 3,680 |
| | | | P-Lam/Wood Edge | 53333/5WE | 3,545 | 53343/5WE | 3,850 | 53353/5WE | 3,975 |
| | | | Wood/Self Edge | 53333/2SE | 3,885 | 53343/2SE | 4,220 | 53353/2SE | 4,320 |
| 2 | 36 | 2 | P-Lam/Self Edge | 53334/5LE | 3,670 | 53344/5LE | 4,000 | 53354/5LE | 4,105 |
| | | | P-Lam/Wood Edge | 53334/5WE | 3,980 | 53344/5WE | 4,310 | 53354/5WE | 4,420 |
| | | | Wood/Self Edge | 53334/2SE | 4,435 | 53344/2SE | 4,760 | 53354/2SE | 4,870 |
| 8 | 30 | 2 | P-Lam/Self Edge | 53335/5LE | 3,455 | 53345/5LE | 3,765 | 53355/5LE | 3,885 |
| | | | P-Lam/Wood Edge | 53335/5WE | 3,740 | 53345/5WE | 4,060 | 53355/5WE | 4,180 |
| | | | Wood/Self Edge | 53335/2SE | 4,135 | 53345/2SE | 4,460 | 53355/2SE | 4,575 |
| 8 | 36 | 2 | P-Lam/Self Edge | 53336/5LE | 4,210 | 53346/5LE | 4,520 | 53356/5LE | 4,665 |
| | | | P-Lam/Wood Edge | 53336/5WE | 4,570 | 53346/5WE | 4,880 | 53356/5WE | 5,015 |
| | | | Wood/Self Edge | 53336/2SE | 5,135 | 53346/2SE | 5,455 | 53356/2SE | 5,590 |
| 16 | 30 | 3 | P-Lam/Self Edge | 53337/5LE | 3,850 | 53347/5LE | 4,185 | 53357/5LE | 4,340 |
| | | | P-Lam/Wood Edge | 53337/5WE | 4,185 | 53347/5WE | 4,505 | 53357/5WE | 4,665 |
| | | | Wood/Self Edge | 53337/2SE | 4,625 | 53347/2SE | 4,960 | 53357/2SE | 5,110 |
| 16 | 36 | 3 | P-Lam/Self Edge | 53338/5LE | 4,320 | 53348/5LE | 4,660 | 53358/5LE | 4,800 |
| | | | P-Lam/Wood Edge | 53338/5WE | 4,685 | 53348/5WE | 5,015 | 53358/5WE | 5,160 |
| | | | Wood/Self Edge | 53338/2SE | 5,250 | 53348/2SE | 5,580 | 53358/2SE | 5,730 |
| | | | - | | - | | | | |

Note: Modesty Panels should be included if Vox Forums are being specified.



RECTANGLE SHAPE





*Based on a chair width of 25".

P-Lam Top with P-Lam Edge "LE" P-Lam Top with Wood Edge "WE" Wood Top with Self Edge "SE"



No Modesty Panel With Partial Wood Modesty Panel

With Partial Aluminum Modesty Panel

| ." x | D " | Sugg Seat Capacity* | Top Finish | Model Number | List Price | Model Number | List Price | Model Number | List Price |
|------------|------------|------------------------|-----------------|-----------------|---------------|-----------------|---------------|-----------------|---------------|
| 30 | 30 | 2 | P-Lam/Self Edge | 53361/5LE | 3,750 | 53371/5LE | 4,085 | 53381/5LE | 4,190 |
| | | | P-Lam/Wood Edge | 53361/5WE | 4,010 | 53371/5WE | 4,350 | 53381/5WE | 4,450 |
| | | | Wood/Self Edge | 53361/2SE | 4,255 | 53371/2SE | 4,660 | 53381/2SE | 4,765 |
| 80 | 36 | 2 | P-Lam/Self Edge | 53362/5LE | 4,105 | 53372/5LE | 4,440 | 53382/5LE | 4,540 |
| | | | P-Lam/Wood Edge | 53362/5WE | 4,390 | 53372/5WE | 4,720 | 53382/5WE | 4,840 |
| | | | Wood/Self Edge | 53362/2SE | 4,800 | 53372/2SE | 5,120 | 53382/2SE | 5,225 |
| 7 2 | 30 | 2 | P-Lam/Self Edge | 53363/5LE | 3,975 | 53373/5LE | 4,290 | 53383/5LE | 4,400 |
| | | | P-Lam/Wood Edge | 53363/5WE | 4,255 | 53373/5WE | 4,575 | 53383/5WE | 4,685 |
| | | | Wood/Self Edge | 53363/2SE | 4,605 | 53373/2SE | 4,920 | 53383/2SE | 5,040 |
| 7 2 | 36 | 2 | P-Lam/Self Edge | 53364/5LE | 4,375 | 53374/5LE | 4,715 | 53384/5LE | 4,830 |
| | | | P-Lam/Wood Edge | 53364/5WE | 4,690 | 53374/5WE | 5,025 | 53384/5WE | 5,125 |
| | | | Wood/Self Edge | 53364/2SE | 5,140 | 53374/2SE | 5,475 | 53384/2SE | 5,580 |
| 7 8 | 30 | 2 | P-Lam/Self Edge | 53365/5LE | 4,170 | 53375/5LE | 4,490 | 53385/5LE | 4,605 |
| | | | P-Lam/Wood Edge | 53365/5WE | 4,450 | 53375/5WE | 4,770 | 53385/5WE | 4,890 |
| | | | Wood/Self Edge | 53365/2SE | 4,850 | 53375/2SE | 5,180 | 53385/2SE | 5,280 |
| ' 8 | 36 | 2 | P-Lam/Self Edge | 53366/5LE | 4,915 | 53376/5LE | 5,235 | 53386/5LE | 5,375 |
| | | | P-Lam/Wood Edge | 53366/5WE | 5,275 | 53376/5WE | 5,595 | 53386/5WE | 5,730 |
| | | | Wood/Self Edge | 53366/2SE | 5,860 | 53376/2SE | 6,150 | 53386/2SE | 6,295 |
| 96 | 30 | 3 | P-Lam/Self Edge | 53367/5LE | 4,575 | 53377/5LE | 4,895 | 53387/5LE | 5,045 |
| | | | P-Lam/Wood Edge | 53367/5WE | 4,895 | 53377/5WE | 5,220 | 53387/5WE | 5,375 |
| | | | Wood/Self Edge | 53367/2SE | 5,355 | 53377/2SE | 5,675 | 53387/2SE | 5,815 |
| 96 | 36 | 3 | P-Lam/Self Edge | 53368/5LE | 5,040 | 53378/5LE | 5,370 | 53388/5LE | 5,515 |
| | | | P-Lam/Wood Edge | 53368/5WE | 5,395 | 53378/5WE | 5,730 | 53388/5WE | 5,885 |
| | | | Wood/Self Edge | 53368/2SE | 5,965 | 53378/2SE | 6,290 | 53388/2SE | 6,445 |
| | | | | | | | | | |

Note: Modesty Panels should be included if Vox Forums are being specified.





T-Base with fixed wood modesty panel.





 $\hbox{T-Base with hinged aluminum modesty panel shown closed and open.}\\$